
NOI-I FD

NOLAN 1.25", 2.25" & 3.25" Linear LED (Cable Suspended or Surface Mounted Linear)





ELECTRICAL DATA: (Data Based On 4000K/80CRI Configuration)

ELECTRICAL BAIA. (Bata Bases on 4000k) social configuration)										
Light Output		SLO		HLO						
Light output	lm/ft	W/ft	lm/W	lm/ft	W/ft	lm/W				
NOL-LED-125 (FW)	314	2.8	112	627	5.8	108				
NOL-LED-225 (FW)	349	2.9	120	698	5.9	118				
NOL-LED-325 (FW)	497	4.4	113	955	9	106				

LED LIGHT OUTPUT SYSTEM

- HLO (High Lumen Output) & SLO (Standard Lumen Output) providing efficient illumination.
- CLO (Custom Lumen Output) User specified lumen output & wattage. Consult factory for details.
- Rated life of L70 > 60,000 hours based on LED testing per LM-80-08 and projected values using IESNA TM21-11

IFNS

- Impact resistant co-extruded lens with highly reflective internal cavity
- (FW) Frosted White and (FT) Prismatic Sided Frosted White
- (TDW) Teardrop Frosted White available with 225 only

CONSTRUCTION

- Fixture body is constructed of heavy gauge extruded aluminum
- Nominal Lengths: 2', 3', 4', 6', and 8'
- Continuous run and & mitered angles available. Consult factoy for lead times

MOUNTING

- Standard white or black 5" canopy with 36" fieldadjustable aircraft cable
- Power cord is color matched to canopy finish. Consult factory for additional canopy options and cable lengths
- Surface Mount

FINISHES

Available finishes includes powder-coated Matte White (MW), Flat Black (FB), and Matte Aluminum (MA). Consult factory for custom powder coat finishes.

DIMMING

- 0-10V Dimming 1%
- eldoLED 0-10V 0.1% or 1%
- Lutron® LTEA2W Hi-lume 2-Wire 1%
- Lutron® LDE1 Hi-Lume EcoSystem 1%
- DALI Dimming 1%

LISTING / WARRANTY

- 5-Year Limited Warranty
- UL Listed to US and Canadian standards







ORDERING CODE: (Example: NOL-LED-125-SLO-27-3-MW-FW-120-HLA2-CSS-DR)

1	2	3 4		5	6	7	8		9 10	11	1	2 13	14
1: Model	2: Light O	utput	3:CCT/CR	I	4: Nominal I	Length	5:	Finish		6:	Optic/Le	ens	7: Voltage
NOL-LED-125 (1.25" Aperture) NOL-LED-225 (2.25" Aperture) NOL-LED-325 (3.25" Aperture)	-SLO -HLO -CLO¹	(Standard Lumen Output) (High Lumen Output) (Custom Lumen Output)	-27 -30 -309 -35 -359 -40 -409	2700K/90CRI 3000K/80CRI 3000K/90CRI 3500K/80CRI 3500K/90CRI 4000K/80CRI 4000K/90CRI	-2 -3 -4 -6 -8 -CR_² -MTR-R³	Miter R			(Matte White, Powder (Flat Black, Powder Co (Matte Aluminum, Pow (Custom Powder Coat)	oat) vder Coat)	-FW -FT -TDW⁵	(Frosted White) (Prismatic Sided Frosted White) (Teardrop Frosted White, 225 Only)	-120 (120V) -277 (277V) -3471 (347V)
-ED10V1 (eldo -ED10V01 (eldo -HLA2 ⁶ (LTEA	A2W Lutron H Lutron Hi-L	6)	-SM	-DR (Cable Susp	pended Direct) ount, Exclude	-36 -72 -120	(36") (72") (120")		SS Power Cord Color -W (White) -B (Black) -G (Gray)	12: CSS Ca -STND -NC -CU ⁴	(Brack (No ca	et Bar w/ 5" round on popy, 1/4-20 side ex stud provided by ot m, Consult Factory	it cable gripper, hers)
-MW (Matte W -FB (Flat Blad -SMT (Silver Ma -CUP4 (Custom,	hite) ck) atte Texture)			attery Pack)		 Spe See Con Tear Lutr 	Miter Worksheet sult factory for op drop Frosted Whi on HLA2, 120V on	ninal Feet for specif otions and te availab ly	. See <u>CR Matrix Sheet</u> ication (detailed drawing requi lead times	ired)			

NOL-LED

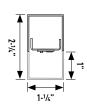
NOLAN 1.25", 2.25" & 3.25" Linear LED (Cable Suspended or Surface Mounted Linear)

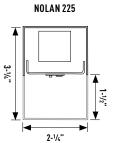


FIXTURE DIMENSIONS:

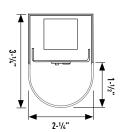
Standard Nominal Length: 2,3,4,6, or 8-foot (Consult factory for custom lengths)

NOLAN 125

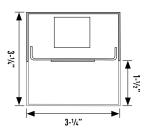




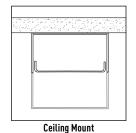
NOLAN 225 TEARDROP

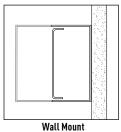




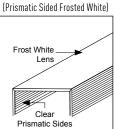


Surface Mounting Options (SM)





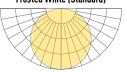
FT Lens



ELECTRICAL DATA: (Data Based On 4000K/80CRI Configuration)

Links Output		SLO		HLO			
Light Output	lm/ft	W/ft	lm/W	lm/ft	W/ft	lm/W	
NOL-LED-125 (FW)	314	2.8	112	627	5.8	108	
NOL-LED-225 (FW)	349	2.9	120	698	5.9	118	
NOL-LED-325 (FW)	497	4.4	113	955	9	106	

Frosted White (Standard)



Efficacy: up to 120lm/W Beam: 105°