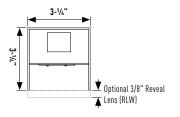
TYPE

JOB NAME:



DIMENSIONS:



Light Output Nominal Delivered Lumens Wattage Efficacy SLO (HE, 3500K/80CRI) 481.7 lm/ft 4.3 W/ft 112.0 lm/ft HLO (HE, 3500K/80CRI) 8.8 W/ft 110.9 W/ft 970.0 lm/ft

Wattage includes driver and LED Module consumption. Delivered lumen output will vary depending on CCT, CRI, and Optic selection.

CONSTRUCTION

Heavy gauge square extruded aluminum housing. 1/4" thick precision-machined aluminum end-caps. Extruded acrylic lenses specifically engineered to maximize the performance and transmission from a variety of light sources.

LED LIGHT OUTPUT SYSTEM

- HLO (High Lumen Output) & SLO (Standard Lumen Output) providing efficient illumination.
- CLO (Custom Lumen Output) User specified lumen output & wattage. Consult factory for details.
- Rated life of L70 > 60,000 hours based on LED testing per LM-80-08 and projected values using IESNA TM21-11

DIMMING

- 0-10V Dimming 1%
- eldoLED 0-10V 0.1% or 1%
- Lutron[®] LTEA2W Hi-Lume 2-Wire 1%
- Lutron® LDE1 Hi-Lume EcoSystem 1%
- DALI Dimming 1%

LENS

- Impact resistant co-extruded lens with highly reflective internal cavity
- (HE) High Efficiency lens provides optimal performance with even and continuous diffusion
- (FBLSS) Flat Blade Louver Semi-Specular with diffusing layer

PERFORMANCE OPTICS

(BW) Batwing, (AS) 15° Asymmetric, and (E70) 70° Elliptical.

FIXTURE LENGTH

- Nominal Lengths: 2', 3', 4', 6', and 8'
- Continuous run & mitered angles available. Consult factory for lead times.

INTELLECT ENABLED (OPTIONAL CONTROLS)

Intellect-embedded fixtures integrate wireless dimming, occupancy / vacancy sensing, multi-zone daylight harvesting, manual control, and scene control.

MOUNTING

- (CSS) Cable Suspension System field-adjustable 1/16" aircraft cable or (CSS-R) Cable Suspension Rotational System
- Standard matte white, flat black or matte silver 5" canopy with 36" field adjustable aircraft cable. Consult factory for longer lengths
- Power cord is color matched to canopy finish. Consult factory for additional canopy options and cable lengths

FINISHES

Available finishes includes powder coated Matte White (MW), Flat Black (FB), and Matte Aluminum (MA). Consult factory for custom powder coat finishes.

LISTING / WARRANTY

- 5-Year Limited Warranty
- UL Listed to US and Canadian standards
- Can be used to comply with 2016 Title 24, Part 6, JA8 high efficacy LED light source requirements¹



ORDERING CODE: (Example: KEL-LED-325-SLO-30-2-MW-FW-120-D1-CSS-DR-36MW)

shipping guide for more details.

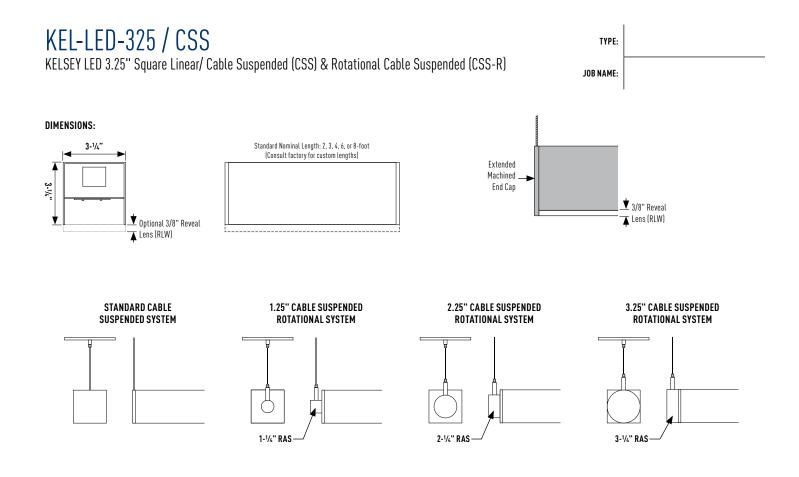
SPECIFICATION SHEET / /M-0912-72 P-8

1	2	3	4		5	6		7	8	9	10	11
1: Model	2: Li	ght Output	3: CCT / CRI		4: Nominal L	.ength	5:	Finish		6: Lens		
KEL-LED-325	(3.25")	SLO (Standard	-279 (2700k	(/ 90CRI)	-2	(2ft)		-MW	(Matte White, Powder Coat)	-FW	(Frosted White)	
		Lumen Output)	- <mark>30</mark> (3000k	(/ 80CRI)	-3	(3ft)		-FB	(Flat Black, Powder Coat)	-HE	(High Efficiency)	
		HLO (High Lumen	-309 (3000K	(/ 90CRI)	-4	(4ft)		-MA	(Matte Aluminum, Powder Coat)	-RLW	(Reveal Frosted W	nite 3/8 Extended
		Output)	-35 (3500K	(/ 80CRI)	-6	(6ft)		-CUP5	· (Custom Powder Coat)	-BW	(Batwing 115°)	
		CLO ² (Custom Lumen	-359 (3500K	(/ 90CRI)	-8	(8ft)				-AS	(Asymmetric 15°)	
		Output)	-40 (4000K	(/ 80CRI)	-CR_3	(Continu	ous Run)			-E70	(Elliptical 70°)	
			-409 (4000K	(/ 90CRI)	-MTR-R4	(Miter Ru	ın)			-FBLSS	(Flat Blade Louver	Semi-Specular)
-120 (120V)	-D1	(0-10V Dimming 1%)		-CSS-	-DR (CSS Dir	ect)	-36MW	(5'' Rou	nd Matte White Canopy, 36" Aircra	aft Cable)	-EM⁵ (Emerge	ncy Battery Pack
-120 (120V)	-01	(0-10V Dimming 1%)		-035	-DR (CSS Dir	ert)	-36MW	(5'' Rou	nd Matte White Canony 36" Aircra	– eft Cable)	-FM5 (Emerge	ncy Rattery Pack
- 277 (277V)	-ED10V1	(eldoLED 0-10V 1%)		-CSS-	-IN (CSS Ind		-36FB		nd Flat Black Canopy, 36'' Aircraft		-IEPH1 (Leviton	Intellect
-347 ² (347V)	-ED10V0		,	-CSS-	-R (CSS-R	w/ 1.25''	-36MS	(5'' Rou	nd Matte Silver Canopy, 36" Aircra	ift Cable)	Embedde	d Integral Senso
	111 4 6/	(ITEA 9)A/ I + II: I	umo 2_Wiro 1%)		Knuckle		-CU⁵	Custor	n Length, Consult Factory)		& Power	Pack)
	-HLA26	(LTEA2W Lutron Hi-L				· .		(000000	in zongen, oonouter uotorj)			
	-HL	(LDE1 Lutron Hi-Lum		-CSS	-R2 (CSS-R			(000101				
					-R2 (CSS-R Knuckle)		(00010)				
	-HL	(LDE1 Lutron Hi-Lum			-R2 (CSS-R Knuckle -R3 (CSS-R) w/ 3.25''						
	-HL	(LDE1 Lutron Hi-Lum			-R2 (CSS-R Knuckle) w/ 3.25''	Notes	i		er and Continuo	us Runs 5. Cor	sult factory
O Opt	-HL -DALI	(LDE1 Lutron Hi-Lum			-R2 (CSS-R Knuckle -R3 (CSS-R) w/ 3.25''	Notes 1. -D	1 (0-10V 1	%) only. Excludes 80CRI, Remote Drive ory, available with D1 options only	er and Continuo		sult factory ron HLA2, 120V onl

4. See miter worksheet for specification (detailed drawing required)

BIRCHWOOD LIGHTING | 3340 E La Palma Ave, Anaheim, CA 92806 | tel 714 550-7118 | fax 714 550-7151 | www.birchwoodlighting.com For Birchwood Lighting's limited product warranty, go to www.birchwoodlighting.com. For a printed copy of the warranty, you may call 800 961-5321. © 2022 Birchwood Lighting, Inc. All rights reserved. Note: This document is subject to change without notice.

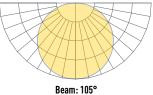


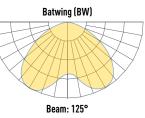


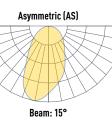
NOMINAL DELIVERED LUMEN DATA

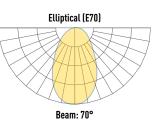
Kelsey 325		SLO		HLO				
Optic Type	Lumen Per Foot	Wattage Per Foot	Efficacy	Lumen Per Foot	Wattage Per Foot	Efficacy		
High Efficiency (HE)	481.7 lm/ft	4.3 W/ft	112.0 lm/W	970.0 lm/ft	8.8 W/ft	110.9 W/ft		
Batwing (BW)	439.3 lm/ft	4.3 W/ft	102.2 lm/W	840.5 lm/ft	8.8 W/ft	120.0 W/ft		
Asymmetric (AS)	478.5 lm/ft	4.3 W/ft	111.3 lm/W	1020.5 lm/ft	8.8 W/ft	116.6 W/ft		
Elliptical (E70)	418.2 lm/ft	4.3 W/ft	97.3 lm/W	1076.5 lm/ft	8.8 W/ft	123.0 W/ft		
Frosted White (FW)	400.0 lm/ft	4.3 W/ft	93.0 lm/W	852.8 lm/ft	8.8 W/ft	97.5 W/ft		

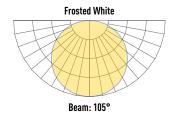
High Efficiency (HE)











SPECIFICATION SHEET L/M-0912:22 P-9

BIRCHWOOD LIGHTING | 3340 E La Palma Ave, Anaheim, CA 92806 | tel 714 550-7118 | fax 714 550-7151 | www.birchwoodlighting.com For Birchwood Lighting's limited product warranty, go to www.birchwoodlighting.com. For a printed copy of the warranty, you may call 800 961-5321. © 2022 Birchwood Lighting, Inc. All rights reserved. Note: This document is subject to change without notice.



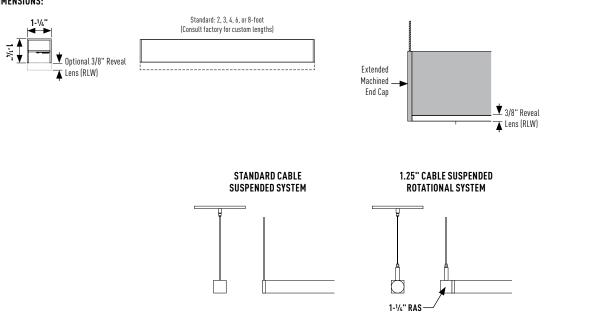
KEL-LED-125 / CSS

KELSEY LED 1.25" Square Linear / Cable Suspended (CSS) & Rotational Cable Suspended (CSS-R)

TYPE:


JOB NAME:

DIMENSIONS:



NOMINAL DELIVERED LUMEN DATA

Kelsey 125	SLO	SLO: Direct		SLO: Indirect		HLO: Direct		HLO: Indirect	
Optic Type	Lumen Per Foot	Wattage Per Foot							
Frosted White (FV) 283 lm/ft	2.9 W/ft	283 lm/ft	2.9 W/ft	565 lm/ft	5.9 W/ft	565 lm/ft	5.9 W/ft	



SPECIFICATION SHEET L/M-0912:22 P-10

